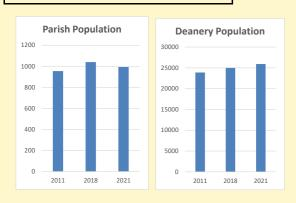
Census Dashboard for the parish of Kingham and Daylesford in the Deanery of CHIPPING NORTON

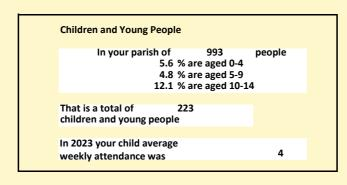
Population of parish and deanery 2011, 2018 and 2021 Parish Deanery 2011 954 23881 2018 1040 24983 2021 993 25921

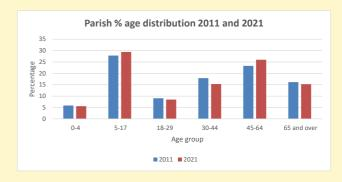
Parish population, Census and deprivation summary

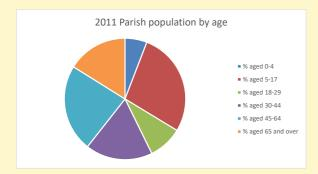
Deprivation Rank 2019 7,054

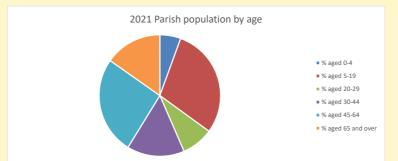
As at Jan 2024. 1=most deprived parish in the Church of England, 12,307=least deprived



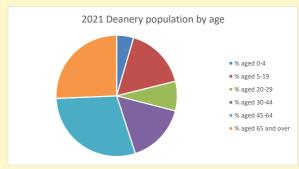








NB different age groups: 5-17 in 2011, 5-19 in 2021



Parish code: 270083

Number of churches in parish (2022): I

For more detailed census & deprivation info: see http://arcg.is/1RaS4CS

 $https://www.churchofengland.org/researchandstats\\ and http://www2.cuf.org.uk/poverty-england/poverty-map$

612

V2 Produced by Diocese of Oxford September 2024

Census data: taken from the 2011 and 2021 national Census and the 2018 population update.

Deprivation statistics: IMD taken from the English Indices of Deprivation, published

by the Ministry of Housing, Communities & Local Government, Sept 2019.

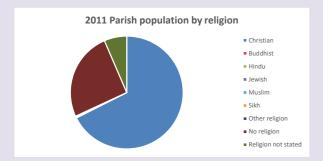
The above statistics have been mapped onto parish boundaries so are approximations.

For more information, see:

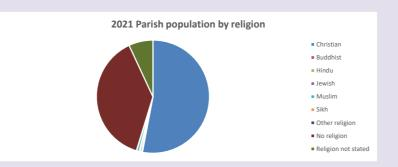
https://www.churchofengland.org/researchandstats

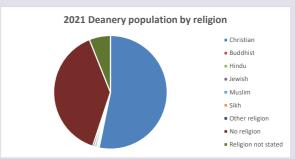
Kingham and Daylesford in the Deanery of CHIPPING NORTON

Religion of those in your parish



In 2021





Your parish population in 2021 was

53.0% said they are Christian.

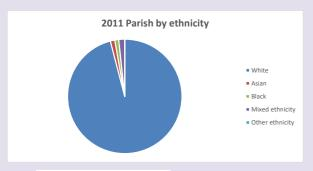
That is

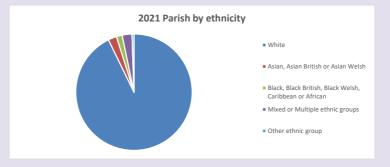
526 people. In your parish your average weekly attendance is

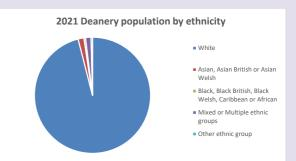
993

22

Ethnicity of those in your parish







Thoughts to ponder:

What has surprised you in these tables and charts?

Does your congregation(s) reflect the age and ethnic mix of your parish?

Where are those who have identified as Christians who do not attend your church(es)? Do you have other Christian denomination churches in your parish?

How might this influence your mission plans?

This dashboard contains figures as submitted by churches currently in the parish

Average weekly attendance: attendance at Sunday and midweek church services & fresh expressions in October.

Attendance statistics: taken from annual Statistics for Mission returns.