Census Dashboard for the parish of Mixbury in the Deanery of BICESTER & ISLIP

Population of parish and deanery 2011, 2018 and 2021 Parish Deanery 2011 262 51429 2018 257 55103

2021

254

Parish Population Deanery Population 300 70000 60000 50000 200 40000 150 30000 100 20000 50

10000

2018


2011

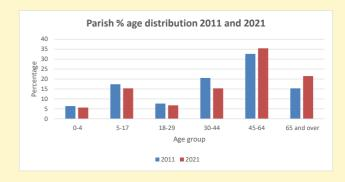
60059

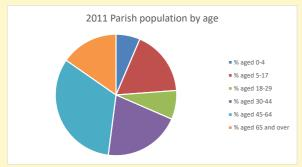
Parish population, Census and deprivation summary

Deprivation Rank 2019 8,104

As at Jan 2024. 1=most deprived parish in the Church of England, 12,307=least deprived









2011

2018

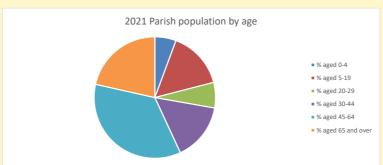
2021

Number of churches in parish (2022): I

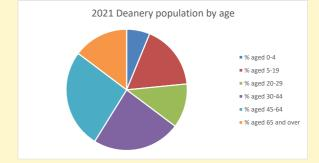
For more detailed census & deprivation info: see http://arcg.is/1RaS4CS

https://www.churchofengland.org/researchandstats and http://www2.cuf.org.uk/poverty-england/poverty-map

V2 Produced by Diocese of Oxford September 2024



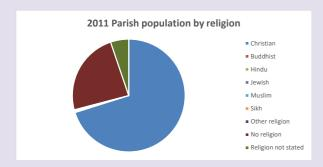
NB different age groups: 5-17 in 2011, 5-19 in 2021



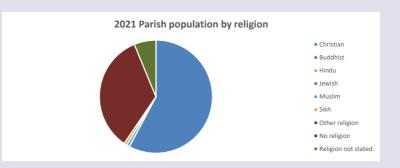
Census data: taken from the 2011 and 2021 national Census and the 2018 population update. Deprivation statistics: IMD taken from the English Indices of Deprivation, published by the Ministry of Housing, Communities & Local Government, Sept 2019. The above statistics have been mapped onto parish boundaries so are approximations. For more information, see:

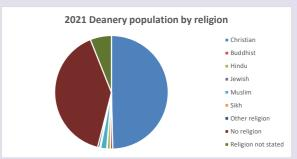
https://www.churchofengland.org/researchandstats

Religion of those in your parish



In 2021





Your parish population in 2021 was

57.8% said they are Christian.

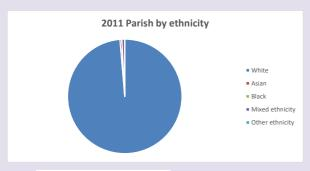
That is

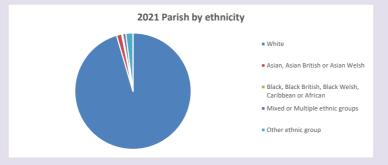
147 people. In your parish your average weekly attendance is

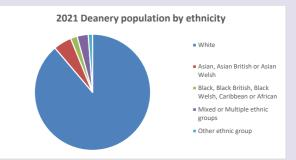
254

0

Ethnicity of those in your parish







Thoughts to ponder:

What has surprised you in these tables and charts?

Does your congregation(s) reflect the age and ethnic mix of your parish?

Where are those who have identified as Christians who do not attend your church(es)? Do you have other Christian denomination churches in your parish?

How might this influence your mission plans?

This dashboard contains figures as submitted by churches currently in the parish Attendance statistics: taken from annual Statistics for Mission returns.

Average weekly attendance: attendance at Sunday and midweek church services & fresh expressions in October.