



Mary's Song

- Ask: How would you show God to others?
- Activity: Play 'Name that Christmas Tune' using a line/verse from a Christmas song. Then ask the
 children if they can name that song or ask them to sing the next line. Feel free to use these links to
 find songs: https://spoti.fi/3fJlYnp https://spoti.fi/2HHlksY
- Sing: Great Big God https://youtu.be/1FY4C930M2Y, Wiggle Freeze https://youtu.be/1FY4C930M2Y, Wiggle Freeze https://youtu.be/tM_wGFVBBmA, Wiggle like a worm https://youtu.be/YG4b8Pk-3g or some Christmas songs from above.
- Talk: Who was Jesus' mother? Mary. As this is the first Sunday of advent we are going to be thinking about Mary. In Luke's Gospel who is the Angel that visits Mary? Gabriel. What does he tell Mary? She is going to have a baby and that he will be God's Son. After this Mary goes to see her relative Elizabeth and sings a song about God's love. Lets have a listen to it.
- Watch/Read: Watch Lottie's 'Mary's Song' video on YouTube at https://bit.ly/39hy8Ti; "I Will Magnify" from The Promise: Birth of the Messiah https://bit.ly/3l71kyv
 1:46-55 https://bit.ly/3l71kyv
- Discussion: What do you think the song was about? Mary is magnifying/glorifying God by singing about how good he has been to her. Mary's joy comes out in the song. She sings about how God's Kingdom centres around the poor, the lost, the lonely, the hungry and the humble, rather than the rich, proud and powerful. I wonder how we can magnify/glorify God in our lives during this time of advent/waiting for Christmas? We can be Hopeful in our waiting, Peaceful in our preparation for Christmas, Joyful and Loving to everyone in all situations. How can you show Hope? Encourage people when they are struggling, show them we care for them. How can we show peace? We can wait calmly without getting cross, include people in our games. How can you show Joy? Choose to be happy, do things you enjoy, laugh. How can you be loving to people? Do something for someone else: it could be as simple as smile or say hello to them, or invite them to play with you. Challenge the children to be all of these things during the festive season.
- Pray: Dear Jesus, thank you that you came down from heaven to show us what your kingdom is like. Please help us to magnify you by being hopeful, peaceful, joyful and loving to others at this busy and exciting time, so that they may see what you are like. Amen.
- Make: 'DIY Instruments' You will need: recycled materials (cardboard boxes and tubes, bottle tops and lids), rubber bands, wool/yarn and lolly pop sticks. For a guitar use a tissue box or a cardboard box, and then cut a hole in it 2/3 of the way down it. Then using elastic bands stretch them over the box and the hole. Then pluck the elastic bands to make a sound. Use a cardboard kitchen roll tube to make a neck for your guitar and glue or tape it to your guitar body. You can now decorate your guitar with paint, paper, either wrap the whole thing in plain paper and draw a design, or in nice wrapping paper, or use a variety of different papers to create a decoupage design, or add stickers, glitter and sequins. See what amazing designs you can come up with!
- Make: 'A Mini Lid Banjo' using jam jar lid, lollypop stick and elastic bands. Stretch the elastic bands over the lid and then glue or tape the lollypop stick or a piece of card to the jam jar lid, securing the elastic bands. This will stop them from pinging off! You can decorate your banjo with stickers, jewels, sequins, washi tape and pretty paper etc.
- Make: 'DIY Castanets' with corrugated cardboard and metal bottle tops. Draw an oval shape approximately 13cm X 4 cm on you card (smaller ovals for little hands). Folder the cardboard strips

in half and decorate with your own patterns using pens, stickers, glitter, sequins etc. Glue your bottle tops on the inside of your cardboard with the jagged edge of the top pressed into the cardboard. Make sure the bottle tops are on opposite ends of the cardboard and are aligned so they will tap together and make a clicking noise when pressed together.

- Print: The sheets below and do the Colouring, Mazes, Word Search and Puzzles.
- Play: Make a joyful noise with the instruments you made, or see what the children can magnify
 with their magnifying glasses. You could let the children play with a nativity set and act out Gabriel
 visiting Mary and Mary singing.
- Drinks and biscuit

make your own musical instruments





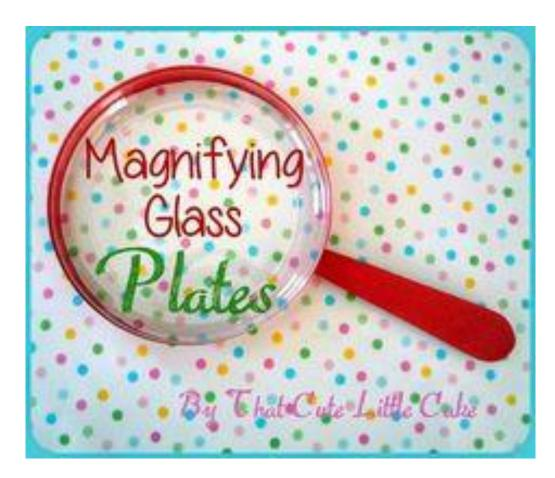







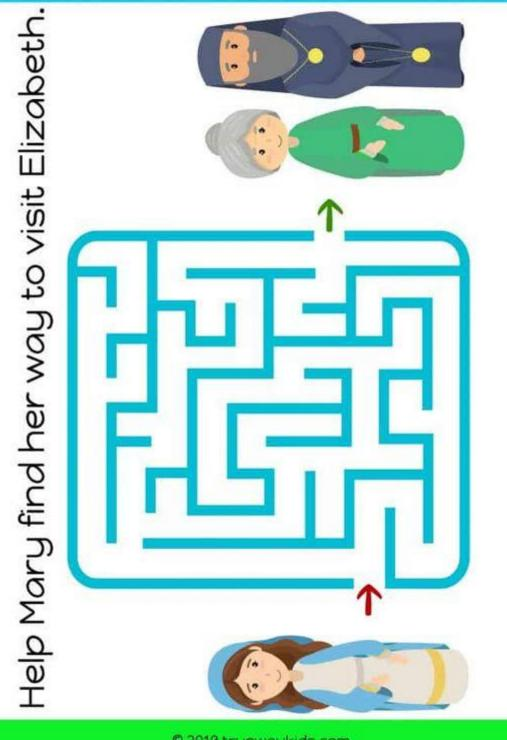












© 2019 truewaykids.com

Mary's Song

And Mary said: "My soul glorifies the Lord and my spirit rejoices in God my Savior." Luke 1:46 (NIV)

Words are taken from Luke 1:46-55 (NIV).



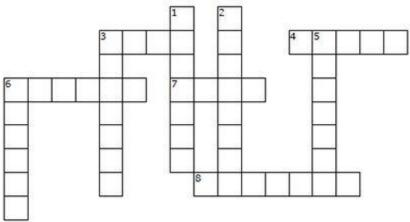
J	Q	F	E	A	R	В	W	R	P	H	В	N	0	E	
R	Y	W	W	G	X	0	J	I	R	U	Н	E	R	J	
Y	K	C	T	W	L	U	Y	C	0	S	0	Z	T	Н	
I	Y	G	Н	W	В	0	L	Н	U	Y	L	Т	M	U	
Y	M	E	S	R	E	U	R	M	D	X	Y	H	U	N	
В	D	E	E	W	0	J	Z	I	E	D	Q	R	В	G	
L	S	0	R	S	K	Y	Q	D	F	٧	F	0	E	R	
E	S	Т	٧	C	U	N	F	E	В	I	J	N	S	Y	
S	P	W	Α	R	Y	D	E	Е	D	S	E	E	D	K	
S	I	F	N	M	I	G	Н	Т	Y	Т	C	S	E	S	
E	R	C	T	Н	I	N	G	S	Т	I	Ν	L	R	E	
D	I	F	٧	Q	P	E	V	A	0	P	В	E	M	F	
Z	Т	Н	М	W	G	Н	E	J	N	М	L	Α	C	Υ	
G	0	G	Υ	I	R	R	E	F	U	U	Ν	Н	Q	S	
N	H	C	F	R	G	R	F	Н	R	J	M	T	S	C	

blessed	great	mercy	rejoices	soul
deeds	holy	mighty	rich	spirit
fear	humble	name	rulers	things
glorifies	hungry	proud	servant	thrones

Mary's Song

And Mary said: "My soul glorifies the Lord and my spirit rejoices in God my Savior." Luke 1:46 (NIV)





ACROSS

- The spiritual part of humans which lives forever
- To be filled excessive selfesteem
- To feel the need or desire for food
- 7. Having great wealth
- Having good things given to you, especially from God

DOWN

- To give honor, praise, and adoration to
- To show mercy or compassion to another
- One who yields or surrenders to the will or authority of another
- To express great joy or happiness
- 6. Not proud or boastful

soul	rejoice	blessed	hungry	servant
glorify	humble	proud	rich	merciful

Copyright © Sermons 4 Kids, Inc. • All rights reserved • www.sermons4kids.com

BibleWise

Mary's Song

After the Elisabeth's IIIt o

	but has the but has sen He has remembe to Abraham and his	wn rulers from their thro up the humble. hungry with thir t the rich away empty his servant Israel, ering to be merciful s descendants our ancestors lifted glorifies	
	but has the but has sen He has remembe to Abraham and his just as he	up the humble. hungry with thir t the rich away empty. his servant Israel, ering to be merciful s descendants our ancestors	ngs -
	but has the but has sen He has remembe to Abraham and his	up the humble. hungry with thir t the rich away empty his servant Israel, ering to be merciful s descendants	
	but has the but has sen He has remembe	up the humble. hungry with thir t the rich away empty his servant Israel, ering to be merciful	
He	but has the but has sen He has	up the humble. hungry with thir t the rich away empty his servant Israel,	
Не	but has e has the but has sen	up the humble. hungry with thir t the rich away empty.	
He	but has thas the	up the humble. thungry with thir	
He	but has thas the	up the humble. thungry with thir	
100	but has	up the humble.	
	200 C C C C C C C C C C C C C C C C C C		nes
			•
		o are proud in their inmos	
Н		deeds with his a	rm:
		ration to generation.	**
	His exte	nds to those who fear him	
	-	is his name.	
10		has done great things for	me-
		ations will call me	
	of the humble s	state of his	
		has been mindful	
		rejoices in God my Savior,	
	My soul	the Lord	
	jumps for joy and Ma in the bla	es to visit Elisabeth. When Mar ary sings the song below. Use t anks of the song below.	

filled helped promised good holy servant

Copyright © 2017, BibleWise. All Rights Reserved. Activity by Kathryn Wojno .